
Dance Move Tutorials For Kids: A Step-by-Step Guide to Grooving and Moving

Are you ready to get your kids moving and grooving? Our comprehensive dance move tutorials are the perfect way to introduce your little ones to the wonderful world of dance. With our easy-to-follow instructions and engaging videos, learning dance moves has never been so much fun!

Benefits of Dance for Kids

Dance is not just a fun activity; it also offers numerous benefits for kids, including:



Let's Dance: Dance Move Tutorials For Kids: Parent'S Guide To Healthy Dance by Adam Lenson

★★★★★ 4.2 out of 5
Language : English
File size : 15942 KB
Text-to-Speech : Enabled
Screen Reader : Supported
Enhanced typesetting: Enabled
Print length : 227 pages
Lending : Enabled



 Improved coordination and balance: Dance requires kids to use their whole bodies in a coordinated manner, which helps them develop their coordination and balance.

- Increased flexibility and range of motion: Dance involves a lot of stretching and reaching, which can help kids increase their flexibility and range of motion.
- Enhanced motor skills: Dance helps kids develop their fine and gross motor skills, which are essential for everyday activities.
- Improved cardiovascular health: Dance is a great way to get kids moving and exercising, which can help improve their cardiovascular health.
- Increased self-confidence: Learning new dance moves can help kids build their self-confidence and self-esteem.

Our Dance Move Tutorials

Our dance move tutorials are designed for kids of all ages and skill levels. Whether your child is a complete beginner or has some dance experience, we have something for everyone. Our tutorials cover a wide range of dance styles, including:

- Hip-hop
- Jazz
- Ballet
- Contemporary
- Modern

Each tutorial includes step-by-step instructions and a video demonstration. The instructions are clear and easy to follow, and the videos are engaging and fun. Your child will be able to learn new dance moves in no time!

How to Use Our Dance Move Tutorials

Using our dance move tutorials is easy! Simply follow these steps:


- 1. Choose a tutorial that is appropriate for your child's age and skill level.
- 2. Read the instructions carefully and watch the video demonstration.
- 3. Have your child practice the dance move.
- 4. Encourage your child to be creative and experiment with different variations of the dance move.
- 5. Have fun!

Tips for Teaching Dance to Kids

Here are a few tips for teaching dance to kids:

- Make it fun! Kids are more likely to learn when they are having fun, so make sure to keep the lessons light and enjoyable.
- Be patient. Kids learn at different paces, so be patient and don't get discouraged if your child doesn't pick up the moves right away.
- Praise your child's efforts. Even if your child doesn't get the moves perfect, be sure to praise their efforts and encourage them to keep trying.
- Make it a social activity. Dancing is a great way for kids to socialize and make new friends. Encourage your child to dance with other kids, or even put on a little dance performance for their family and friends.

Our dance move tutorials are a great way to get your kids moving and grooving. With our easy-to-follow instructions and engaging videos, learning dance moves has never been so much fun! So what are you waiting for? Get your kids started today!




Let's Dance: Dance Move Tutorials For Kids: Parent'S Guide To Healthy Dance by Adam Lenson

★★★★★★ 4.2 out of 5
Language : English
File size : 15942 KB
Text-to-Speech : Enabled
Screen Reader : Supported
Enhanced typesetting : Enabled
Print length : 227 pages

Lending



: Enabled



Travels In The Tibetan World: An Odyssey of Culture, Spirituality, and Nature's Embrace

A Tapestry of Ancient Culture and Living Traditions ...



Ten Enchanting Pieces for Solo Flute and Flute-Piano Duets: A Journey through Musical Delights

Embark on a musical voyage with these captivating pieces for solo flute and flute-piano duets, carefully curated to inspire, challenge, and delight aspiring flautists. From...